





### 2016: Three records set in one year



- → Busiest day ever: 89,361 passengers on September 16, 2016
- → Best month ever: 2.4 million passengers in July 2016
- → Strongest year: 23.4 million passengers in 2016 (+2.5%)
- Low cost segment as a growth driver
  - Increase of more than 800,000 passengers due to Eurowings, easyJet, Vueling, Transavia etc. in 2016 (+40.9%)
  - Eurowings and easyJet generate highest passenger growth at VIE
- Growth strategy focuses on expansion of the low cost segment and long-haul flight service



# Traffic development 2016 Flughafen Wien AG

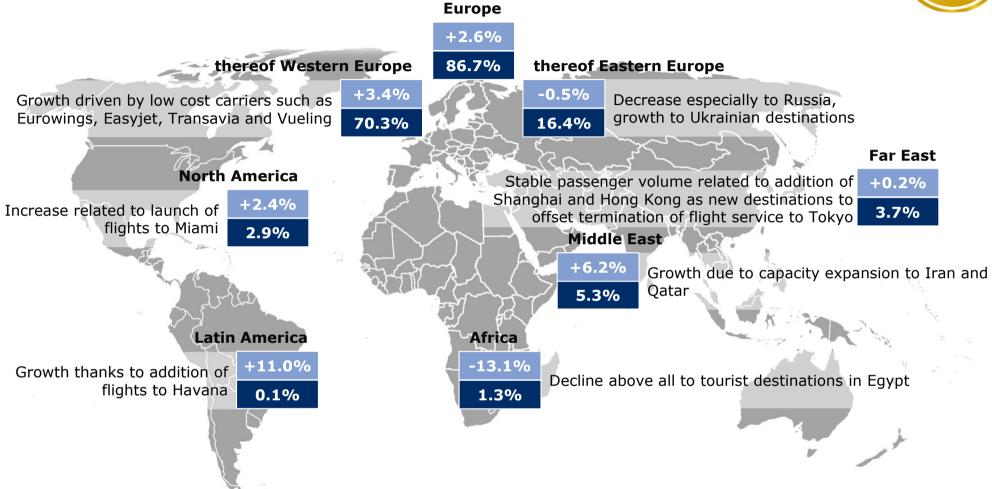


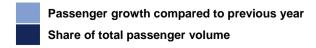
Traffic development at Vienna Airport	2016	2015	Δ in %
Passengers (millions)	23.35	22.78	+2.5
Local passengers (millions)	17.08	16.38	+4.3
Transfer passengers (millions)	6.17	6.30	-2.0
Flight movements (in 1,000)	226.40	226.81	-0.2
MTOW (millions of tonnes)	8.65	8.40	+3.1
Seats (departure/arrival)	31,932,676	30,810,577	+3.6
Seat load factor (percent)	73.4	74.3	-0.8%p
Cargo incl. trucking (in 1,000 tonnes)	282.73	272.58	+3.7



### 74 airlines serve 186 destinations in 72 countries







Departed passengers, 2016 development compared to 2015 and share of total passenger volume in 2016

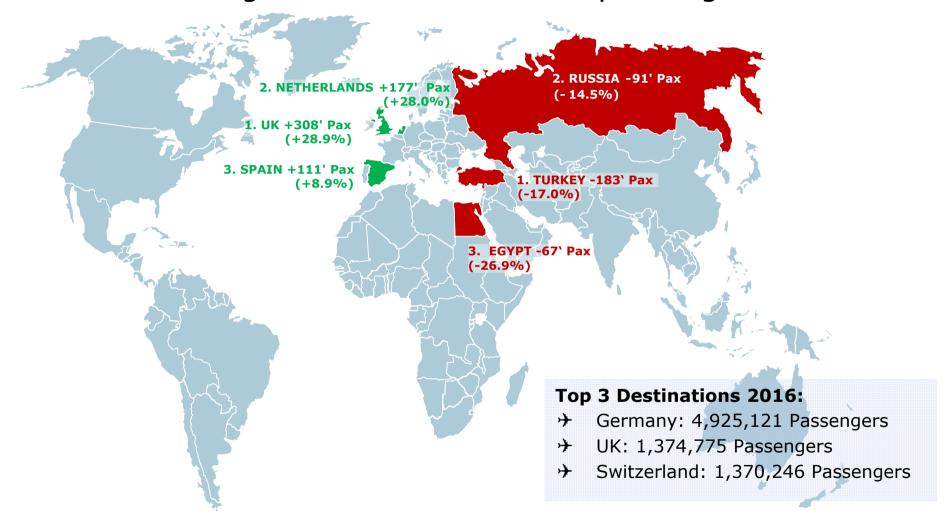


### **Country highlights in 2016**

Total passengers, change vs. 2015



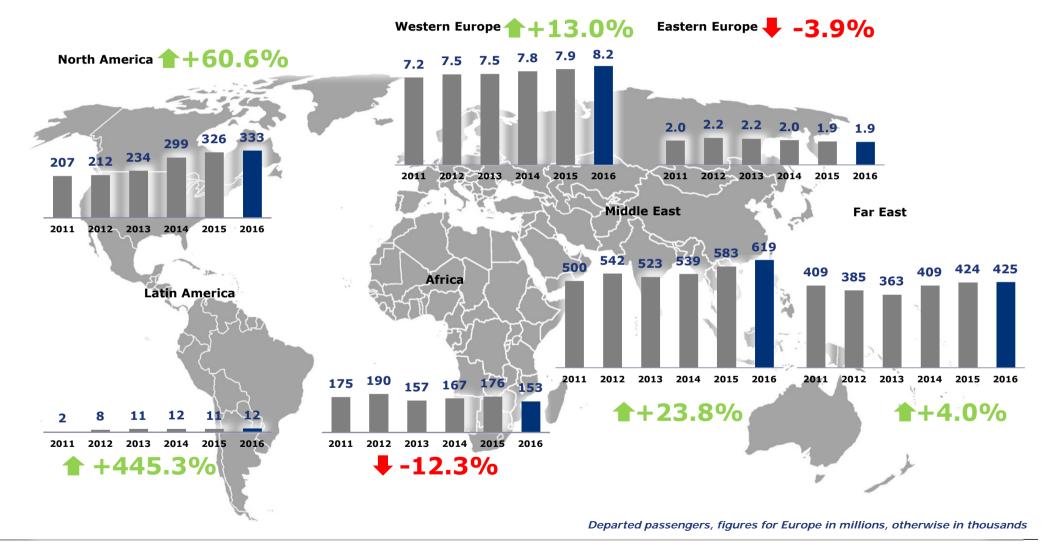
TOP 3 countries for growth and decrease in passenger volume





# Strategic goal to expand long-haul flight service: strong rise in passenger volume since 2011







### **Shares of scheduled carriers**



2016	Share in %	Passengers	PAX Δ% vs. 2015
1. Austrian	44.5	10,402,625	+0.1
2. NIKI	9.2	2,158,023	-10.5
3. airberlin	6.2	1,440,965	-1.6
4. Eurowings & Germanwings	5.5	1,275,117	+44.6
5. Lufthansa	3.9	903,585	+0.6
6. easyJet Group <sup>1</sup>	2.7	628,578	+87.0
7. British Airways	2.2	504,014	+11.6
8. Turkish Airlines	2.0	477,195	-2.0
9. Emirates	1.8	420,090	+6.7
10. SWISS	1.7	386,582	+4.9
11. KLM Royal Dutch Airlines	1.5	348,228	+4.3
12. Aeroflot	1.2	276,224	+3.9
13. Air France	1.2	271,331	-2.9
14. Vueling Airlines	1.0	230,328	+42.4
15. Iberia	0.9	203,866	+0.0
Other	14.7	3,425,265	-0.7
Total	100.0	23,352,016	+2.5
thereof Lufthansa Group <sup>2</sup>	56.8	13,271,077	+2.9
thereof airberlin & NIKI	15.4	3,598,988	-7.1

<sup>1)</sup> easyJet Group: easyJet and easyJet Switzerland



<sup>2)</sup> Lufthansa Group: Austrian Airlines, Lufthansa, Germanwings, Eurowings, SWISS, Brussels Airlines, SunExpress, SunExpress Deutschland

### Traffic development in 2016 Flughafen Wien Group



Group passenger development	2016	2015	Δ in %
Vienna Airport (millions)	23.35	22.78	+2.5
Malta Airport (millions)	5.08	4.62	+10.0
Kosice Airport (millions)	0.44	0.41	+6.4
Vienna Airport and strategic investments (VIE, MLA, KSC)	28.87	27.80	+3.8

#### **Malta Airport:**

- New passenger record, exceeding five million passengers for the first time
- → Above average growth in the off-peak season (November +22.4%, December +32.2%)



#### **Traffic forecast for 2017**



Flughafen Wien Group	2016	Forecast for 2017	
Passengers	28.9 million	+1% to +3%	
Vienna Airport:	2016	Forecast for 2017	
Passengers	23.4 million	0% to +2%	

- Crises continue Recovery in flight traffic to Eastern Europe
- Ticket tax remains a competitive disadvantage
- → Far-reaching capacity reductions due to restructuring of the airberlin Group Low cost segment and Lufthansa Group as growth drivers in 2017 expected to more than offset this development



### New routes and flight service cancellations in 2017



→ Austrian Airlines

Austrian /

New: Los Angeles, Mahé (Seychelles), Burgas, Gothenburg

Increases to Cairo, Frankfurt, Hamburg, Lviv, Milan, Odessa, Paris, Stockholm, Zurich

Service terminated: Jerez

→ NIKI



Reduction to 21 holiday destinations

→ airberlin



Increases to Berlin, Düsseldorf Service terminated: Hamburg, Hannover

→ Volotea



New: Marseille, Nantes

**→** Eurowings

New: Birmingham, Brindisi, Ibiza, Jerez, Kavala, Lamezia Terme, Las Palmas, Madrid, Malaga, Malta, Mytilene, Nice, Nuremberg, Olbia, Paphos, Pisa, Porto, Samos, Zadar Increases to Barcelona, Hamburg, Hannover, Rome

Service terminated: Valencia

→ Flybe/Stobart Air
New: London Southend



→ Germania

New: Rostock

→ S7 Airlines

New: Moscow

→ SunExpress

New: Ankara



**Eurowings** 







# Vienna Airport is preparing for the future



- → Successful completion of large-scale runway renovation 11/29 Repair of 210,000 m², 95,000 tonnes of concrete, 270 km of cables, 15 km of conduits securing of long-term resilience of both runways
- → Technological progress also perceptible at VIE: Airbus 380, Airbus 350 and Boeing 787 Dreamliner in regular operation, baggage drop off at Terminal 3
- → Terminal development underway € 500 million in investments to modernise the terminal infrastructure by 2023












# **BUSINESS DEVELOPMENT AND FINANCIAL GUIDANCE FOR 2017**





# Meet challenges on the basis of cost efficiency and higher productivity



Investments in quality and growth while maintaining the strategy to enhance productivity and reduce costs

→€ 1.6 billion investment programme up to 2025 to ensure growth and secure employment

→ Significantly higher dividends for 2016



### The Airport City continues to grow

- → Successful location marketing: 12 new companies with over 600 employees located at the airport site in 12 months
- New services: 24/7 postal partner office, MOXY Hotel to open in March 2017, modernisation of Car Park 4
- → 20,000 m² new office space: Office Park 4 – completion at the beginning of 2020
- Inter-municipal cooperation and marketing of the Vienna Airport Region
- Airport City is the optimal site for "Brexit refugees"









cargo-partner











### **Expectations for 2017**

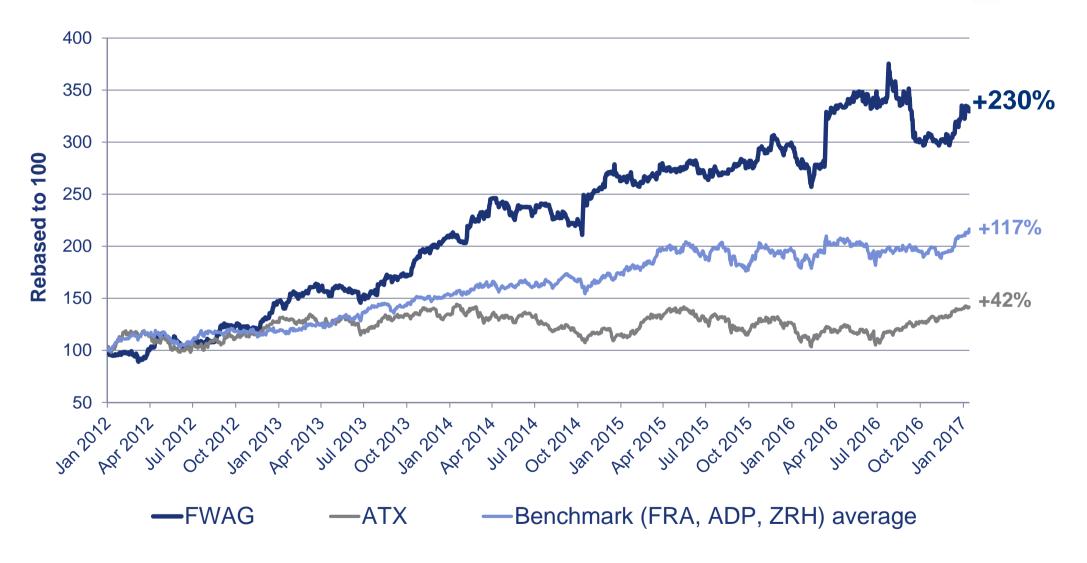


- Further increase in revenue, EBITDA and consolidated net profit, ongoing reduction in net debt
- → Significantly higher dividends for 2016 due to earnings improvement
- → Investments in quality and capacities of about € 100 million (€ 16 million for expansion of Air Cargo Center, € 50 million for Office Park 4 and much more in the coming years)
- → Focus in 2017 on further expansion and aggressive marketing of the Airport City and Vienna Airport Region



# Share price development since January 2012: market capitalisation over € 2 billion







# Outlook for 2017 – Further earnings improvement expected



Outlook 2017 (Outlook 2016)

Revenue

> € 740 million (> € 725 million)

**EBITDA** 

-

> € 315 million (> € 310 million)

Consolidated net profit

> € 120 million (≥ € 115 million)

Net debt

•

< € 350 million (≤ 400 million)

**CAPEX** 



> € 100 million (~ € 95 million)





